

Space Profile

Premises 3,752 square feet on the 2nd floor

Rental Rate \$30.00/SF, Full Service

Availability Immediate

Term Thru June 30, 2027

Submarket National Landing

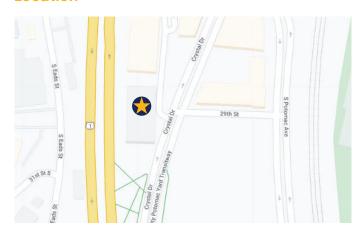
Parking 2.0/1,000 SF

Features - New build-out—never occupied

- Partial plug & play (offices, conference, TVs)

- Elevator lobby exposure

Location



Building Features

- Newly renovated common areas
- Private tenant-only shuttle to:
 - Crystal City Metro Station/VRE
 - Potomac Gateway
 - The Pentagon
- Fitness center
- Café on-site
- Conference center
- Tenant lounge

For More Information

Cresa

7901 Jones Branch Drive Suite 340

McLean, VA 22102 cresa.com/washingtondc



Bob Anderson 703.447.4652 randerson@cresa.com




Jeremy Melmed 301.741.0806 jmelmed@cresa.com







Potomac Gateway South 2900 Crystal Drive Arlington, VA

3,752 SF - 2nd Floor









For More Information

Cresa 7901 Jones Branch Drive Suite 340 McLean, VA 22102 cresa.com/washingtondc



Bob Anderson 703.447.4652 randerson@cresa.com



Jeremy Melmed 301.741.0806 jmelmed@cresa.com