

Property Summary

Main Building

Price \$1,600,0000 **Building** 118,000 SF

Ceiling Height 45' sloping to 35'

Loading Docks 10 loading docks with manual levelers

Column Spacing 20' 7' x 20'

Office Space Mezzanine office

Five Cranes 50-ton, 40-ton, 30-ton, 20-ton, 15-ton Includes Shop, 2 offices, breakroom, restrooms

Power 440 volt power

Annex

Building 15,000 SF

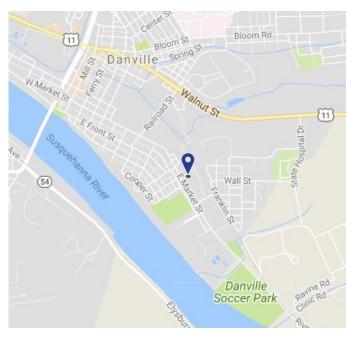
Ceiling Height 40'

Loading Docks 2 loading docks
Column Spacing Column free

Features

- Tax benefits of Local Economic Revitalization Tax Assistance (LERTA)
- Located four miles from Exit 224 of I-80
- 9 acre site
- Fully fenced with yard
- Ample parking
- Rail service available

Map



For More Information

Cresa

One West First Avenue Suite 201 Philadelphia, PA 19428 cresa.com/philadelphia



Margo Mocarski 610.684.1994 mmocarski@cresa.com

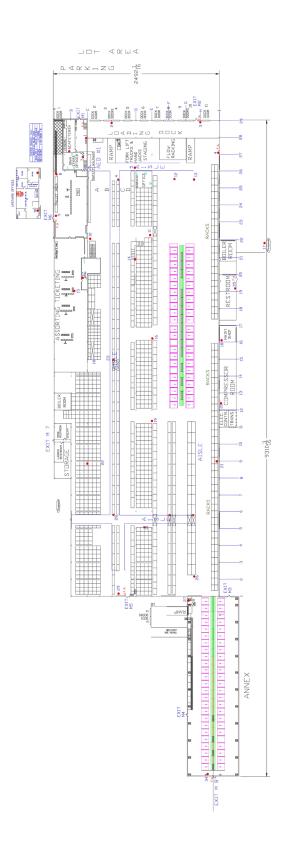


Steve Stefanski 610.825.2766 sstefanski@cresa.com





Floor Plan







Exterior










Interior













For More Information